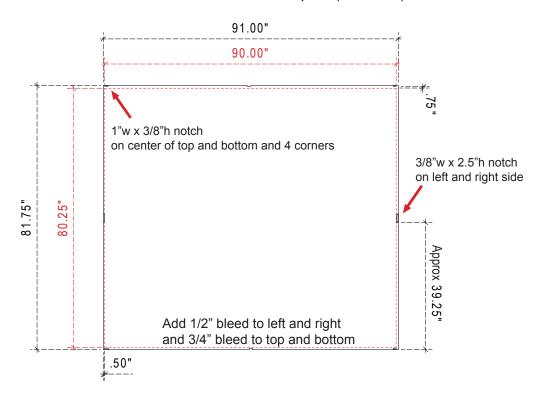


Backwall Tension Fabric Graphic (Included)



Finished Size: 91"w x 81.75"h **Live Area:** 90"w x 80.25"h

Sew 1/2" hook Velcro into front perimeter

Product Name: VK-1232

Process: Colossus 8-Color

Material: Poly Knit 9

Effective Date: 09/20/13





Single Sided: NO Double Sided: YES

Fabric Option

Knit 9 **Unprinted Twill**

Print/Cut Size

119.5" (w) X 38" (h) 119.5" (w) X 38" (h)

Final Size

118.5" (w) X 19" (h) 118.5" (w) X 19" (h)

Zipper Length

117.5" 117.5"

Sewing Instructions:

Zipper sewn across top. Seam sides using a 1/2" seam. Test hang on frame.

Product Name: VK-1232

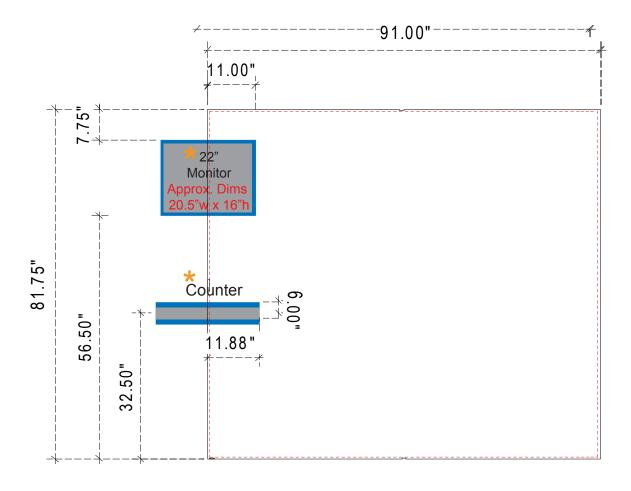
Process: See Below

Material: See Below

Effective Date: 09/20/13







Blue Area indicates 3/4" bleed area around the counter and the monitor

Monitors can be positioned on left or right side of 10ft unit.

NOTE: When adding Monitors and Counters to the Sacagawea unit, portions of the graphic will be covered. Please design graphic layout according to suggested locations.

-See Header Graphic Dims for header locations.

NOTE: These dimensions are for graphic layout purposes. Graphic needs to be cut and test fitted to Sacagawea frame.

Effective Date: 09/20/13

Product Name: VK-1232

Process: Colossus 8-Color





Product Name: VK-1232

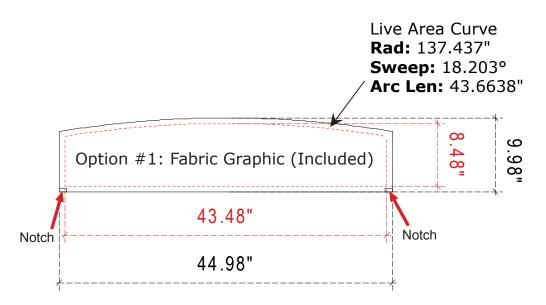
Process: Colossus 8-Color/

Direct Print

Material: 1/8" Sintra

Effective Date: 09/20/13

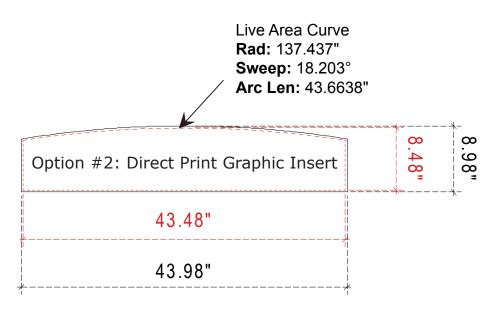
Header Fabric Graphic



Finished Size: 44.98"w x 9.98"h **Live Area:** 43.48"w x 8.48"h

Add 3/4" bleed around perimeter Sew 1/2" Velcro into front perimeter

1/4" Direct Print Header Graphic



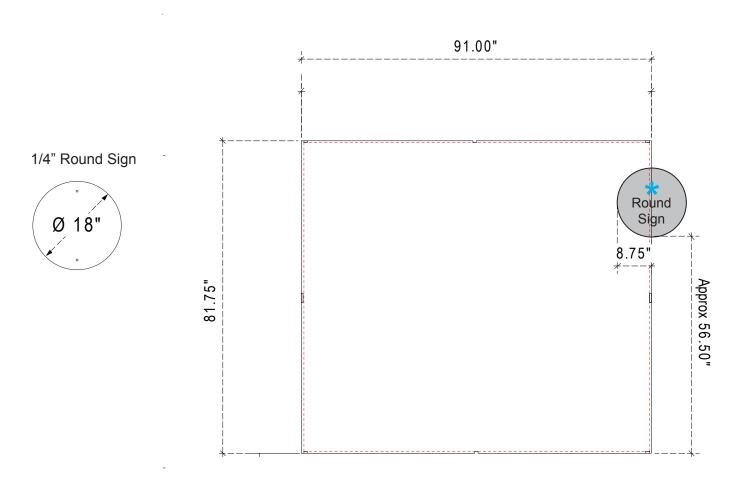
Finished Size: 43.98"w x 8.98"h **Live Area:** 43.48"w x 8.48"h

Add 1/4" bleed around perimeter









NOTE: When using headers with the Sacagawea unit a portion of the graphic will be covered. Please design graphic layout according to desired header shape and location.*

NOTE: These dimensions are for graphic layout purposes. Graphic needs to be cut and test fitted to Sacagawea frame.

Product Name: VK-1232

Material: 1/4" Sintra or Plex

Effective Date: 09/20/13

Process: Direct Print





Product Name: VK-1232

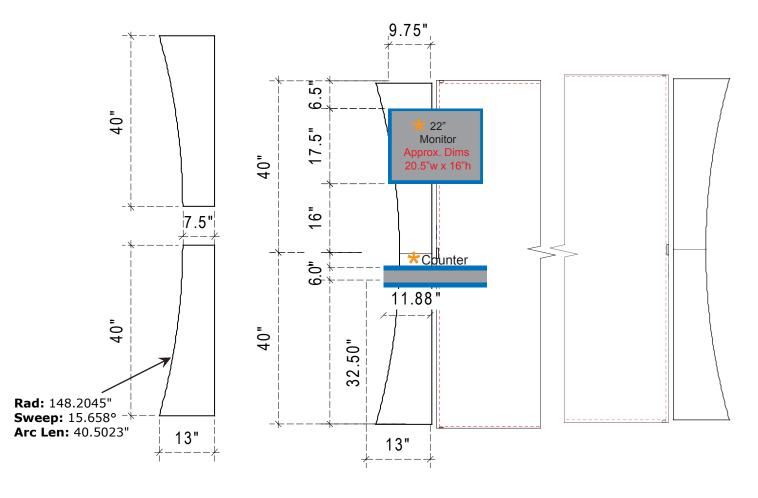
Process: Direct Print

Material: 1/8" Sintra or Plex

Effective Date: 09/20/13

A small portion of your graphic(s) may be hidden by monitor and counter. Please use these diagrams to position your graphics correctly.

Convex Wing for P-Series 20' Unit includes (2) Bottom Panels and (2) Upper Panels





NOTE: These dimensions are for graphic layout purposes. Graphic needs to be cut and test fitted to Sacagawea frame.